PROJECT MINERVA

Accelerated Deployment of MFEM Based Solvers in Large Scale Industrial Problems Topic: 2/a



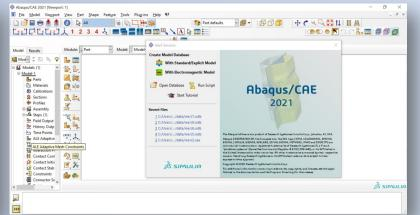
INTRO



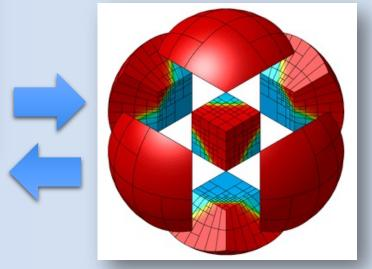


- Leverage mature, commercially available CAD and FE pre/post software to develop MFEM models
- Disrupt current commercial software/hardware models for HPC FEA









PLATFORM FEATURES

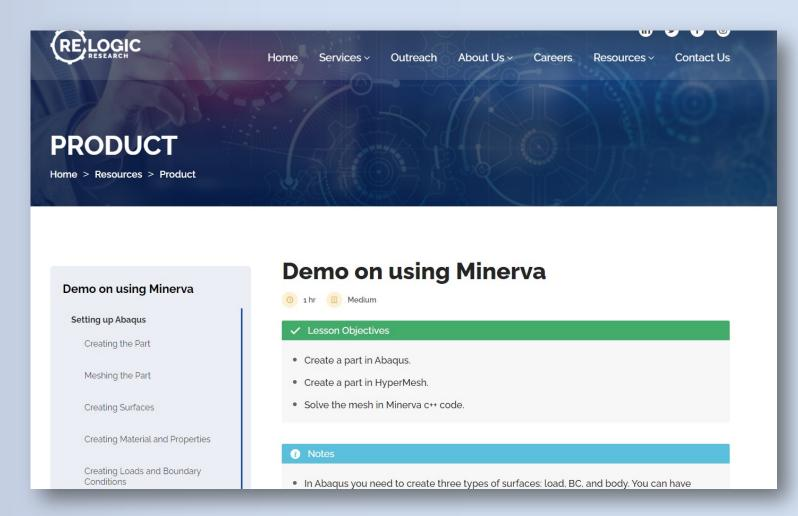


- The current layer translates an Abaqus input file into a MFEM mesh file and a MFEM model file
 - Abaqus/CAE Hypermesh
 - Femap (by end of 2023)
- The layer currently supports:
 - 3D solid continuum elements (tet, hex)
 - Essential BCs (surfaces not nodes)
 - Surface loads (pressure, traction, etc.)
 - Multiple isotropic materials definitions
 - Static, linear analysis
- The MFEM mesh file (*.mesh) is generated completely by the layer
- The MFEM model file (*.cpp) is generated by automatically populating fields in a template for static analysis
 - Serial
 - Parallel
 - Parallel + AMR

TUTORIALS



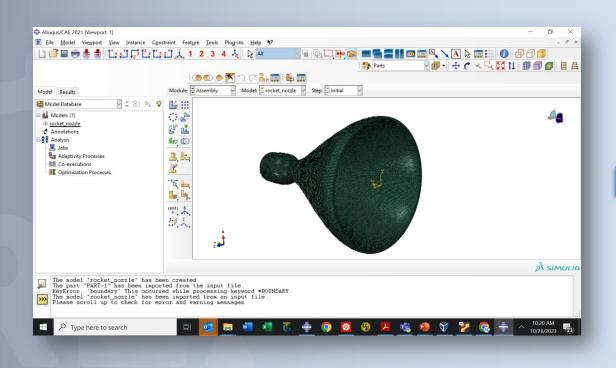
- Available on ReLogic's webpage
- Examples for creating models in:
 - Abaqus/CAE
 - Hypermesh
 - Femap
- Examples on using Minerva to generate MFEM analysis files
- Examples of postprocessing in:
 - Paraview
 - Hypermesh
 - Femap



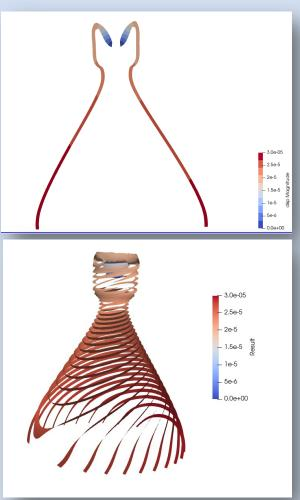
EXAMPLE

Simple rocket nozzle with internal pressure









DEPLOYMENT

RE LOGIC RESEARCH

- Tutorials
- Web based front-end
- Coming to the MFEM Community by the end of 2023!

MFEM Mesh Conversion Tool Developed By ReLogic Research Instructions: **User Information:** To use the tool the user must enter the contact information provided in the fields below. Enter First Name Enter Last Name Input files uploaded to the tool must be in X, Y, or Z input formats. Click the "Run Application" button to process the file. The converted files will be archived into a .zip Enter Email **Enter Company** archive that can be accessed by clicking the "Download Ouput" button. Any errors that are generated will be stored in the .log file in the .zip archive. **Convert Files:** Disclaimer: Relogic will store contact infomration for marketing purposes, but will not share with any Drag and Drop or Select File third party entities. All files uploaded to the server are deleted after the user session is closed and will not be accessed or used by ReLogic. **User Agreement: Developer Contact Information: Output:** If you have questions or issues using this tool please contact John.Doe@relogic.com or at (234) 567-8910.